Q1 What school does your child currently attend?

Answered: 155 Skipped: 0

A.L. Horton Elementary			
Andrew School			
Ardrossan Elementary			
Ardrossan Junior Senio			
Bev Facey Community High			
Brentwood Elementary			
Bruderheim School			
Clover Bar Junior High			
Davidson Creek Elementary			
École Campbelltown			
École Parc Élémentaire			
F.R. Haythorne Junior High			
Fort Saskatchewan			
Fort Saskatchewan			
Fort Saskatchewan			
Fultonvale Elementary			
Glen Allan Elementary			
James Mowat Elementary			
Lakeland Ridge			

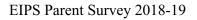
EIPS Parent Survey 2018-19

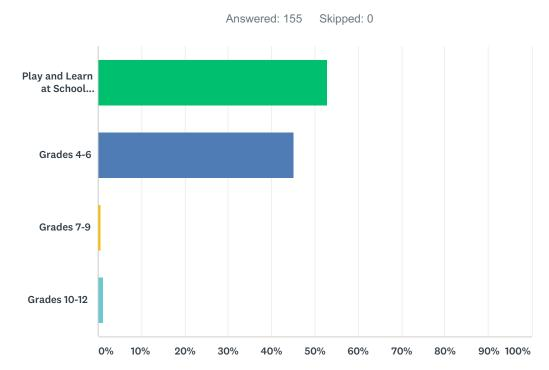


ANSWER CHOICES	RESPONSES	
A.L. Horton Elementary	0.00%	0
Andrew School	0.00%	0
Ardrossan Elementary	0.00%	0
Ardrossan Junior Senior High	0.00%	0
Bev Facey Community High	0.00%	0
Brentwood Elementary	0.00%	0
Bruderheim School	0.00%	0
Clover Bar Junior High	0.00%	0
Davidson Creek Elementary	0.00%	0
École Campbelltown	0.00%	0
École Parc Élémentaire	0.00%	0
F.R. Haythorne Junior High	0.00%	0
Fort Saskatchewan Christian	0.00%	0
Fort Saskatchewan Elementary	0.00%	0
Fort Saskatchewan Senior High	0.00%	0
Fultonvale Elementary Junior High	0.00%	0
Glen Allan Elementary	0.00%	0
James Mowat Elementary	0.00%	0
Lakeland Ridge	0.00%	0
Lamont Elementary	0.00%	0
Lamont High	0.00%	0
Mills Haven Elementary	0.00%	0
Mundare School	0.00%	0
Next Step/Outreach	0.00%	0
Pine Street Elementary	0.00%	0
Rudolph Hennig Junior High	0.00%	0
Salisbury Composite High	0.00%	0
Sherwood Heights Junior High	0.00%	0
SouthPointe School	0.00%	0
Strathcona Christian Academy Elementary	100.00%	155
Strathcona Christian Academy Secondary	0.00%	0
Uncas Elementary	0.00%	0
Vegreville Composite High	0.00%	0
Wes Hosford Elementary	0.00%	0

EIPS Parent Survey 2018-19

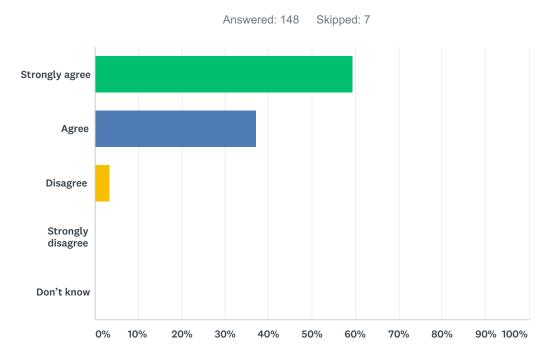
Westboro Elementary	0.00%	0
Win Ferguson Elementary	0.00%	0
Woodbridge Farms Elementary	0.00%	0
Wye Elementary	0.00%	0
TOTAL		155





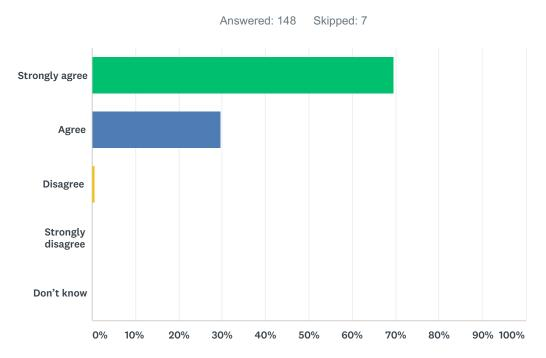
Q2 What grade is your child currently in?

ANSWER CHOICES	RESPONSES	
Play and Learn at School (PALS)KindergartenGrades 1-3	52.90%	82
Grades 4-6	45.16%	70
Grades 7-9	0.65%	1
Grades 10-12	1.29%	2
TOTAL		155



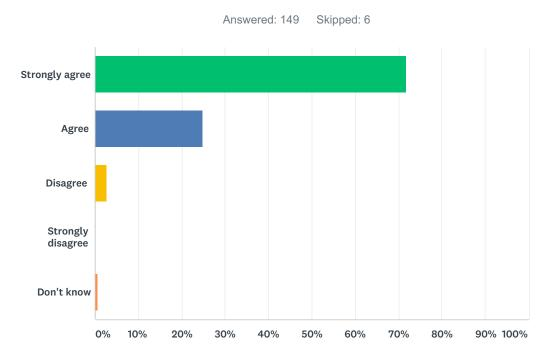
Q3 My child's individual needs are met.

ANSWER CHOICES	RESPONSES	
Strongly agree	59.46%	88
Agree	37.16%	55
Disagree	3.38%	5
Strongly disagree	0.00%	0
Don't know	0.00%	0
TOTAL	14	48

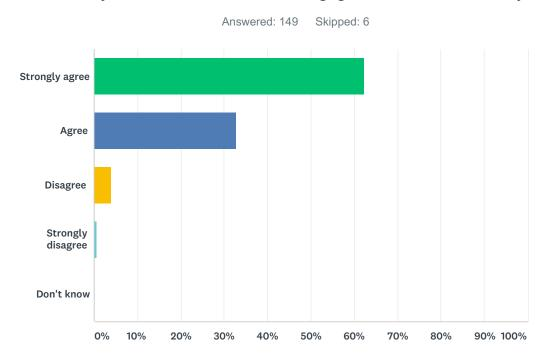


Q4 My child is encouraged at school to do his or her best.

ANSWER CHOICES	RESPONSES	
Strongly agree	69.59%	103
Agree	29.73%	44
Disagree	0.68%	1
Strongly disagree	0.00%	0
Don't know	0.00%	0
TOTAL		148



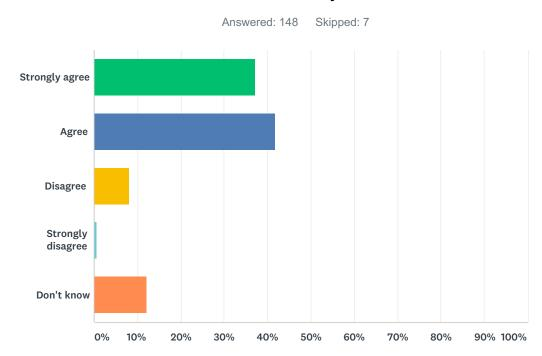
ANSWER CHOICES	RESPONSES	
Strongly agree	71.81%	107
Agree	24.83%	37
Disagree	2.68%	4
Strongly disagree	0.00%	0
Don't know	0.67%	1
TOTAL		149



Q6 My child is demonstrating growth in numeracy	Q6 My d	child is	demonstrating	growth	in numeracy
---	---------	----------	---------------	--------	-------------

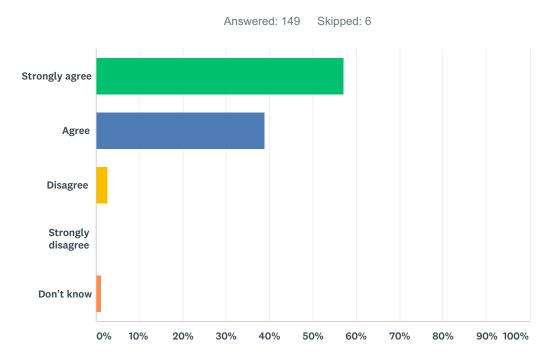
ANSWER CHOICES	RESPONSES	
Strongly agree	62.42%	93
Agree	32.89%	49
Disagree	4.03%	6
Strongly disagree	0.67%	1
Don't know	0.00%	0
TOTAL		149

Q7 My child has an understanding of First Nations, Métis and Inuit culture and history.



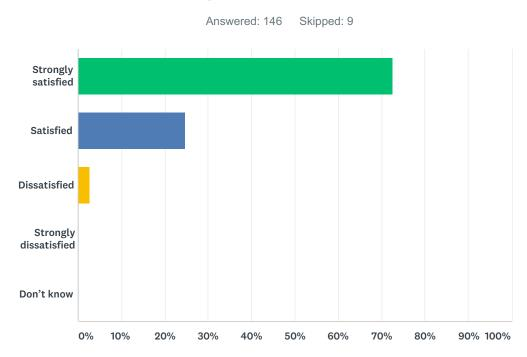
ANSWER CHOICES	RESPONSES	
Strongly agree	37.16%	55
Agree	41.89%	62
Disagree	8.11%	12
Strongly disagree	0.68%	1
Don't know	12.16%	18
TOTAL		148

Q8 My child is being taught knowledge, skills and attitudes necessary to be successful in life.



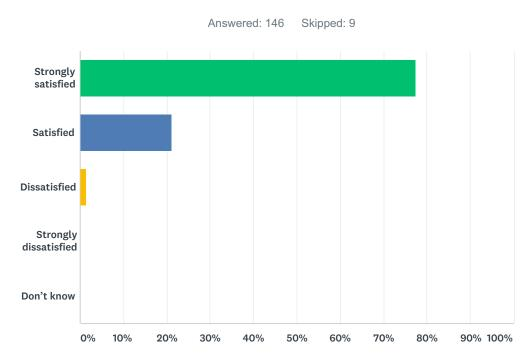
ANSWER CHOICES	RESPONSES	
Strongly agree	57.05%	85
Agree	38.93%	58
Disagree	2.68%	4
Strongly disagree	0.00%	0
Don't know	1.34%	2
TOTAL		149

Q9 How satisfied are you with the quality of education your child is receiving at his or her school?



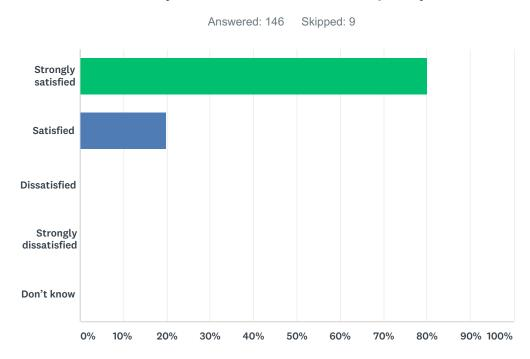
ANSWER CHOICES	RESPONSES	
Strongly satisfied	72.60%	106
Satisfied	24.66%	36
Dissatisfied	2.74%	4
Strongly dissatisfied	0.00%	0
Don't know	0.00%	0
TOTAL		146

Q10 How satisfied are you with the quality of teaching at your child's school?



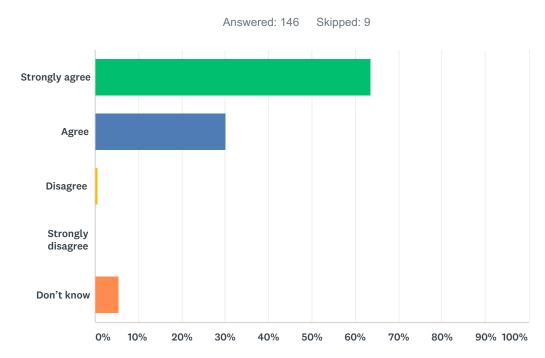
ANSWER CHOICES	RESPONSES	
Strongly satisfied	77.40%	113
Satisfied	21.23%	31
Dissatisfied	1.37%	2
Strongly dissatisfied	0.00%	0
Don't know	0.00%	0
TOTAL		146

Q11 How satisfied are you with the leadership in your child's school?

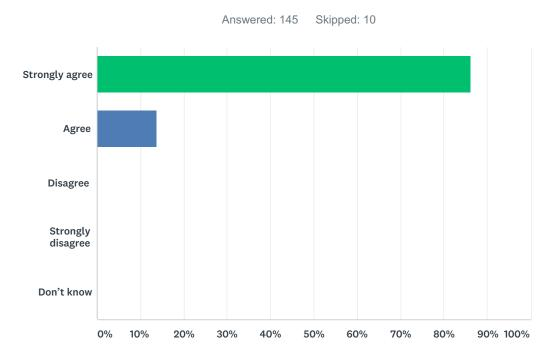


ANSWER CHOICES	RESPONSES	
Strongly satisfied	80.14%	117
Satisfied	19.86%	29
Dissatisfied	0.00%	0
Strongly dissatisfied	0.00%	0
Don't know	0.00%	0
TOTAL		146

Q12 The rights and responsibilities of citizenship are reinforced in my child's school.



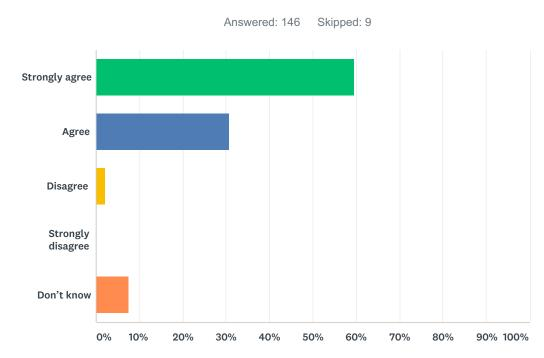
ANSWER CHOICES	RESPONSES	
Strongly agree	63.70%	93
Agree	30.14%	44
Disagree	0.68%	1
Strongly disagree	0.00%	0
Don't know	5.48%	8
TOTAL		146



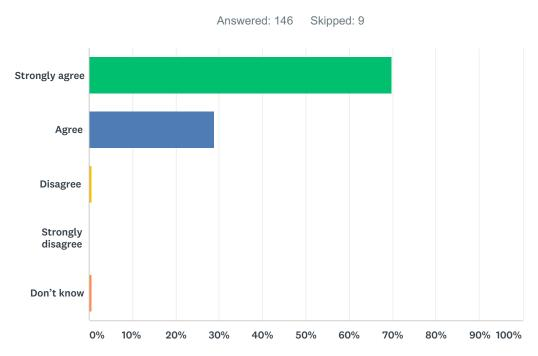
Q13 The school staff care about my child.

ANSWER CHOICES	RESPONSES	
Strongly agree	86.21%	125
Agree	13.79%	20
Disagree	0.00%	0
Strongly disagree	0.00%	0
Don't know	0.00%	0
TOTAL		145

Q14 Discipline is handled in a fair and reasonable manner in my child's school.



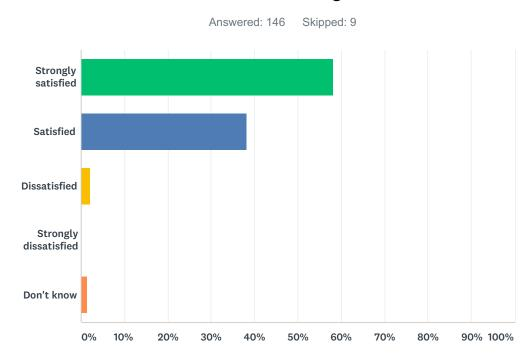
ANSWER CHOICES	RESPONSES	
Strongly agree	59.59%	87
Agree	30.82%	45
Disagree	2.05%	3
Strongly disagree	0.00%	0
Don't know	7.53%	11
TOTAL		146



Q15 My child's school is safe.

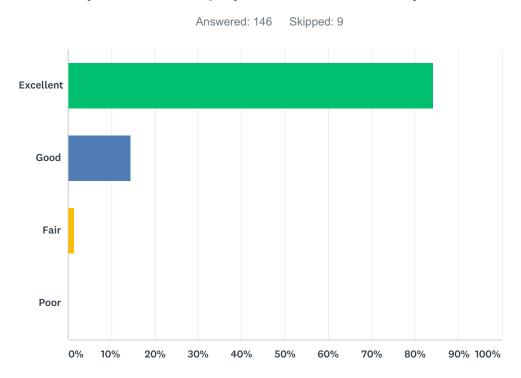
ANSWER CHOICES	RESPONSES	
Strongly agree	69.86%	102
Agree	28.77%	42
Disagree	0.68%	1
Strongly disagree	0.00%	0
Don't know	0.68%	1
TOTAL		146

Q16 How satisfied are you with the resources available to support your child's learning?



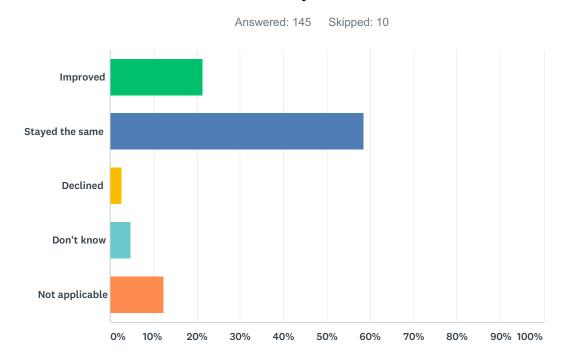
ANSWER CHOICES	RESPONSES	
Strongly satisfied	58.22%	85
Satisfied	38.36%	56
Dissatisfied	2.05%	3
Strongly dissatisfied	0.00%	0
Don't know	1.37%	2
TOTAL		146

Q17 How would you rate the physical condition of your child's school?



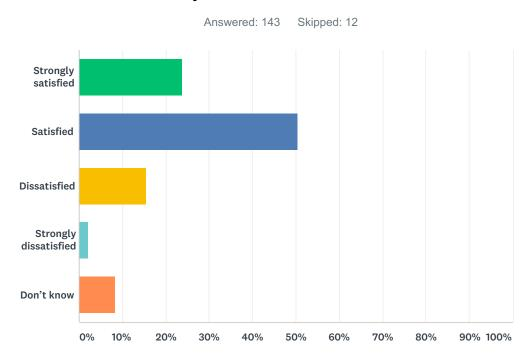
ANSWER CHOICES	RESPONSES
Excellent	84.25% 123
Good	14.38% 21
Fair	1.37% 2
Poor	0.00% 0
TOTAL	146

Q18 In your opinion, has the quality of education your child has experienced at school improved, stayed the same or declined in the past three years?



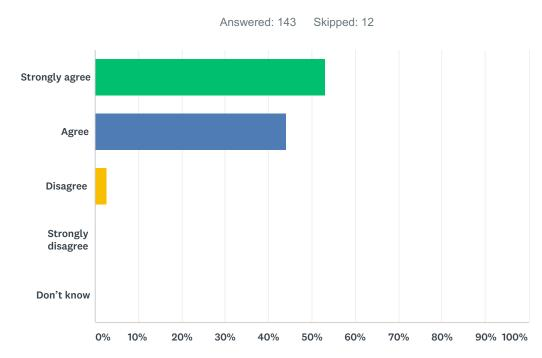
ANSWER CHOICES	RESPONSES	
Improved	21.38%	31
Stayed the same	58.62%	85
Declined	2.76%	4
Don't know	4.83%	7
Not applicable	12.41%	18
TOTAL		145

Q19 How satisfied are you with the opportunity to be involved in decisions at your child's school?



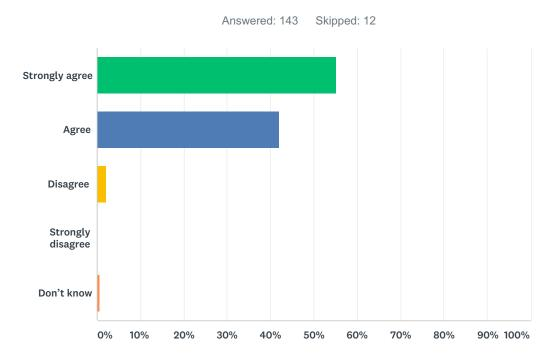
ANSWER CHOICES	RESPONSES	
Strongly satisfied	23.78%	34
Satisfied	50.35%	72
Dissatisfied	15.38%	22
Strongly dissatisfied	2.10%	3
Don't know	8.39%	12
TOTAL		143

Q20 The school keeps me informed about my child's progress and achievement.



ANSWER CHOICES	RESPONSES	
Strongly agree	53.15%	76
Agree	44.06%	63
Disagree	2.80%	4
Strongly disagree	0.00%	0
Don't know	0.00%	0
TOTAL		143

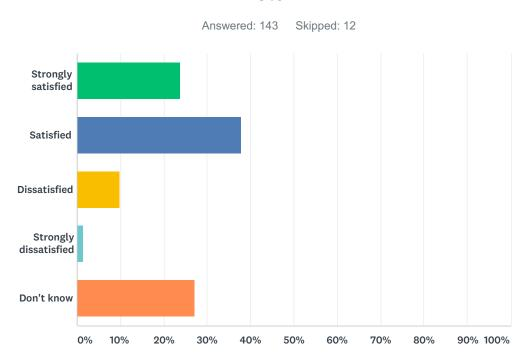
Q21 There is open and honest communication within my child's school.



ANSWER CHOICES	RESPONSES	
Strongly agree	55.24%	79
Agree	41.96%	60
Disagree	2.10%	3
Strongly disagree	0.00%	0
Don't know	0.70%	1
TOTAL		143

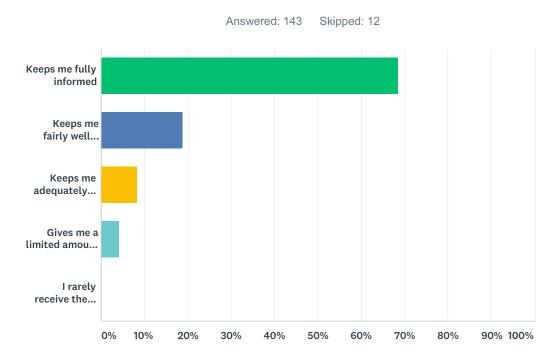
Q22 How satisfied are you with the community partnerships that may be established at your school? For example: Saffron, KEYS program, Green Certificate, lunch programs, after-school programs, RAP, Tools for School, Scratch Day, Entrepreneurial Adventure, scholarships/grants,

etc.



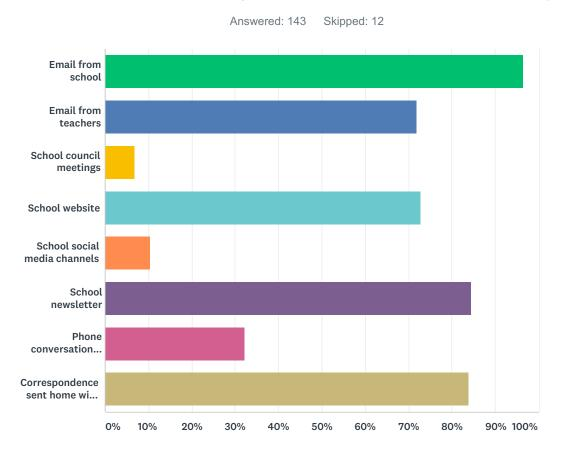
ANSWER CHOICES	RESPONSES	
Strongly satisfied	23.78%	34
Satisfied	37.76%	54
Dissatisfied	9.79%	14
Strongly dissatisfied	1.40%	2
Don't know	27.27%	39
TOTAL		143

Q23 Elk Island Public Schools appreciates the opportunity to stay connected with parents about news, activities, programs and other matters of importance. What is your impression of the communication you receive from your child's school?



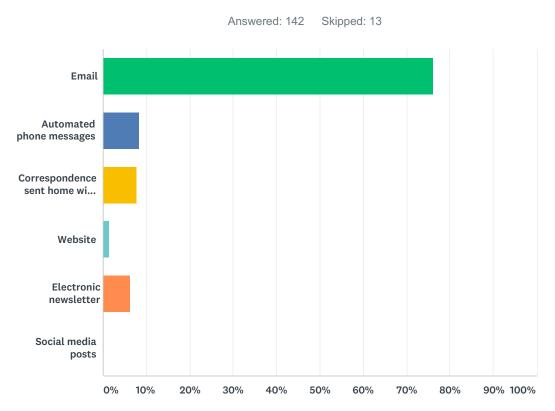
ANSWER CHOICES	RESPONSES	
Keeps me fully informed	68.53%	98
Keeps me fairly well informed	18.88%	27
Keeps me adequately informed	8.39%	12
Gives me a limited amount of information	4.20%	6
I rarely receive the information I need	0.00%	0
TOTAL		143

Q24 Do you regularly make use of the following to keep up to date on school activities, programs, etc.? Check all that apply.



ANSWER CHOICES	RESPONSES	
Email from school	96.50%	138
Email from teachers	72.03%	103
School council meetings	6.99%	10
School website	72.73%	104
School social media channels	10.49%	15
School newsletter	84.62%	121
Phone conversations with the school or teachers	32.17%	46
Correspondence sent home with your child	83.92%	120
Total Respondents: 143		

Q25 What is your most preferred method of communication from the school and Division?

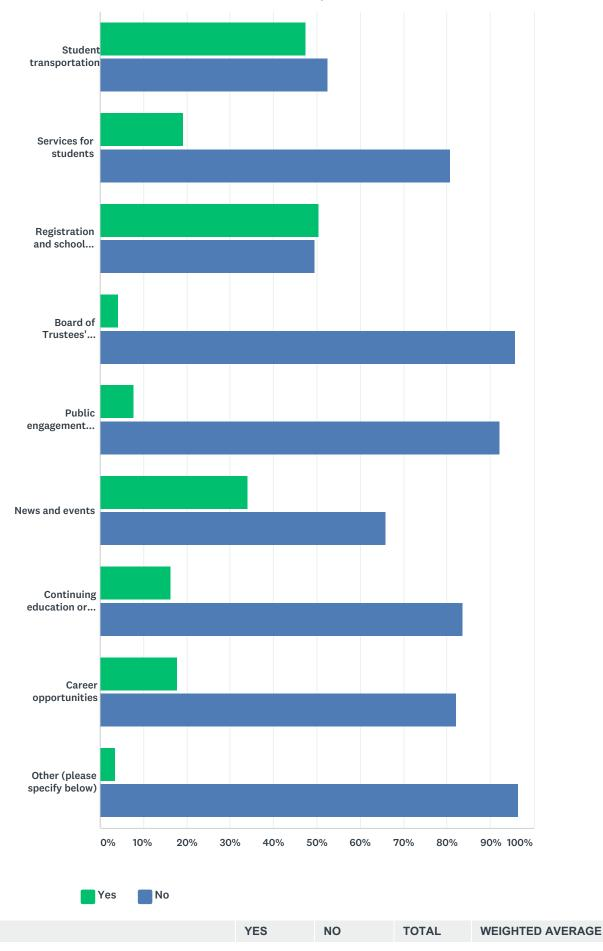


ANSWER CHOICES	RESPONSES	
Email	76.06%	108
Automated phone messages	8.45%	12
Correspondence sent home with your child	7.75%	11
Website	1.41%	2
Electronic newsletter	6.34%	9
Social media posts	0.00%	0
TOTAL		142

Q26 Do you visit the Division website (www.eips.ca) for information on:

Answered: 142 Skipped: 13

EIPS Parent Survey 2018-19

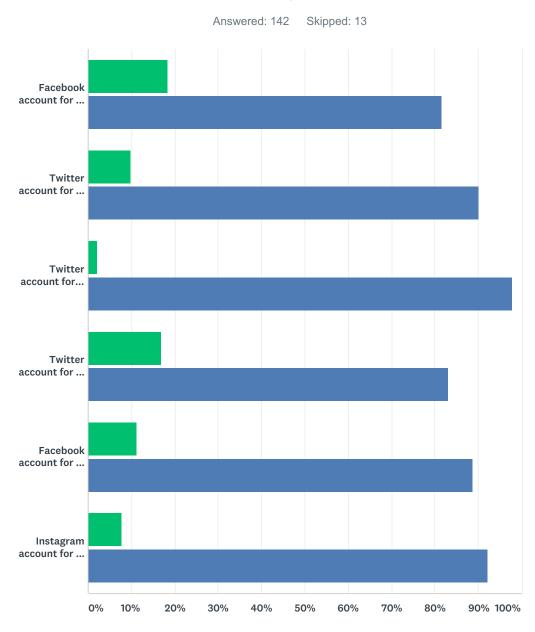


EIPS Parent Survey 2018-19

Student transportation	47.52% 67	52.48% 74	141	1.48
Services for students	19.15%	80.85%		
	27	114	141	1.19
Registration and school boundaries	50.35%	49.65%		
-	71	70	141	1.50
Board of Trustees' meetings	4.26%	95.74%		
-	6	135	141	1.04
Public engagement initiatives	7.80%	92.20%		
	11	130	141	1.08
News and events	34.04%	65.96%		
	48	93	141	1.34
Continuing education or summer courses	16.31%	83.69%		
-	23	118	141	1.16
Career opportunities	17.73%	82.27%		
	25	116	141	1.18
Other (please specify below)	3.48%	96.52%		
	4	111	115	1.03

#	OTHER:	DATE
1	Yearly calendar	3/22/2019 7:54 PM
2	Upcoming school year calendar	3/20/2019 2:12 PM
3	calendars	3/19/2019 9:36 AM
4	I have had no need to look at the division as the school itself keeps us up to date.	3/14/2019 8:01 PM

Q27 The Division and schools often share news and information on social media. Do you follow:



Yes 📃 No

	YES	NO	TOTAL	WEIGHTED AVERAGE
Facebook account for the Division (Facebook.com/ElkIslandPublicSchools)	18.31%	81.69%		
	26	116	142	1.18
Twitter account for the Division (@eips)	9.86%	90.14%		
	14	128	142	1.10
Twitter account for EIPS Student Transportation (@eipsST)	2.13%	97.87%		
	3	138	141	1.02
Twitter account for my child's school	16.90%	83.10%		
	24	118	142	1.17

EIPS Parent Survey 2018-19

Facebook account for my child's school, if applicable	11.35% 16	88.65% 125	141	1.11
Instagram account for my child's school, if applicable	7.80% 11	92.20% 130	141	1.08